### Features

- ♦ 100-240VAC wide-range auto-selection input
- ♦ Compact size, high efficiency and DIN Rail mounting
- ♦ Active PFC meets EN61000-3-2
- ♦ Overcurrent, shortcircuit, overvoltage and overheat protection
- ♦ DC OK LED and active output terminal for remote status check
- ♦ Power boost available for start-up load demand
- ♦ Parallel operation (increase output power or redundant operation)
- ♦ UL508, UL60950 and IEC60950
- ♦ EMI meets FCC15 B, EN55022 B and CISPR22 B
- ♦ High reliability, MTBF>200,000 hrs
- ♦ 3 year warranty
- ♦ UL 1604 Class 1 Division 2 compliant



Micron *DIN*ergy<sup>™</sup> power supplies are suitable for process control systems, mechanical equipment, transport equipment, vending service equipment, building automation, and electronic/electrical instrumentation.

### Specifications

Model	MD240-12-1	MD240-24-1	MD240-48-1		
In put Maltage	Rated 100-240VAC, 90-350VDC				
Input Voltage	Range 85-264VAC				
Input Current	3A/100VAC, 1.3A/240VAC 3.5A/100VAC, 1.6A/240VAC				
Frequency	50-60Hz, ±6%				
Inrush Current	Тур.<15А				
Earth Leakage Current	<3.5mA				
Start-up Time	<1\$				
PFC/Harmonics	>0.95/Meets EN61000-3-2				
Rated Output Voltage/Current	12VDC/15A	24VDC/10A	48VDC/5A		
Output Pre-regulation (Set Point)	12.5±0.5%	24.5±0.5%	48.5±0.5%		
Output Voltage Regulation	10-16VDC	22-28VDC	46-52VDC		
Rated Output Current	15-11.3A	10-8.6A	5-4.6A		
Min. Output Current	0A	0A	0A		
Output Peak Current	120% of rated output current				
Efficiency	86%/230V	88%/230V	88%/230V		
Ripple & Noise	<=100mV				
Load Regulation	1%				
Voltage Regulation	0.5%				
Temperature Coefficient	0.02%/°C				



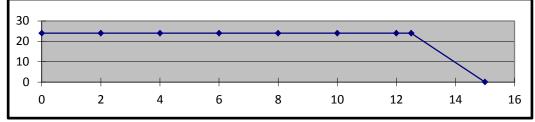
68909

## DINergy<sup>™</sup> MD240 SERIES

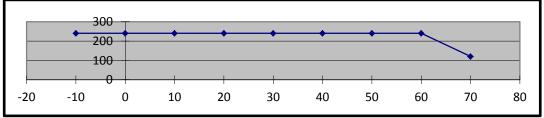
Hold-up Time	>=20mS			
Transient Overshoot	Load is changed from 50% to 100% step by step at a rate of 0.2A/μS, overshoot<500mV			
Reverse Voltage Immunity	<16V	<35V	<63V	
Safety	UL60950, UL508, EN60950, UL 1604			
EMC	FCC 15B, EN55022 B, EN61000-3-2, IEC61000-4-2,3, 4, 5, 6,8& 11			
Reliability	MIL HDBK 217F, 200,000hrs			
Case Safety Standard	IEC60529, IP 20			
Pollution Standard	EN50178 Class 2			
Electrical Surge Protection	UL60950 Class I, PE is connected to ground			
Outside Dimension	3.43 (87.0) 🛛 5.13 (130.0) 🎽 4.88 (124.0)			
Weight	1,300g (2.37 lb)			

### Performance

Output Characteristic Curve (I-V) (Output voltage 24VDC)



### Temperature Corresponding Curve (T-P) (Output power 240W)



### Protection

Method	Threshold	Mode	
Fuse	6.3AT, 250V	Delay	
Shortcircuit Protection	Automatic Recovery		
<b>Overcurrent Protection</b>	125-135% of rated output	Automatically recovers to	
<b>Overvoltage Protection</b>	110-130% of rated output	normal operation after failure is removed.	
<b>Overheat Protection</b>	105°C	Tallure is removed.	

## **DINergy™ MD240 SERIES**

### **Operational and Mounting Requirements (All Metal Cased DINergy Units)**

Parallel Operation to Increase Output Power

To increase output power, the outputs of the same polarity of two identical units can be paralleled using load connection wires of the same gauge and length.

Parallel Operation for Redundancy Application

To increase reliability of the system, two units of the same model can be used for redundancy operation. In normal state, the units each provides 50% of load current. When failure occurs on the circuit of the unit 1, the unit 2 is able to immediately and automatically replace unit 1 to continue the operation and provides 100% load current. The same result applies when the failure occurs on the circuit of unit 2. In this application, a fuse or decoupling diode is added at the positive outputs of the two units.

### **Operating Environment**

Operating temperature MDP Series: -10 to 60°C Operating temperature MD Series: -10 to 70°C Operating humidity: 5% to 90%RH, non-condensing Storage and shipping temperature MDP Series: -25 to 85 °C Storage and shipping temperature MD Series: -40 to 85 °C Vibration: meet IEC 68-2-6 Shock: meet IEC 68-2-27

# Cooling Method

### **MD** Series

Air convection cooling is employed. From the ambient temperature of  $-10^{\circ}$ C to  $60^{\circ}$ C, full rated output power available. From  $60^{\circ}$ C to  $70^{\circ}$ C, the unit is derated at  $6W/1^{\circ}$ C, and to half load when at  $70^{\circ}$ C.

### Panel

Input Terminal

- 1). Connect L to AC line or DC positive pole.
- 2). Connect N to AC neutral or DC negative pole.
- 3). 😉 (PE): connect to ground.

### **Output Terminal**

- 1). DC OK output signal terminal
- (not available on 30, 50 and 60 watt unit)
- 2). "+", DC positive output terminal (two)
- 3). "-", DC negative output terminal (two)





### DINergy<sup>™</sup> MD240 SERIES

### DC OK Indicator

- 1). The indicator lights up indicating the unit operates normally.
- 2). The indicator flashes indicating output voltage is over normal value or load shortcircuit, overload or overheat occurs on the secondary.
- 3). The indicator turns off indicating power failure or there is no AC input.

#### Active DC OK Output Signal Terminal

For users' convenience to remotely inspect the operating status of the unit, an active DC OK output signal terminal is provided inside the unit. Users can connect an indicator or the equivalent (40mA) between the terminal and output negative terminal for remote inspection. The indicator is similar as the DC OK indicator.

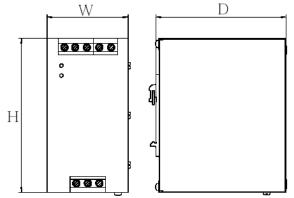
**Output Voltage Adjustment Hole** 

By adjusting the potentiometer behind the panel hole with a small screwdriver while measuring the voltage across the positive terminal & negative terminal with a multimeter, the user can set the DC output voltage to a desired value.

### **Mounting Method**

A TS35/7.5 or TS35/15 rail of certain length corresponding to the width of the unit is provided for convenient DIN rail mounting. The required mounting clearance space for left/right is 25mm each, and above/below is 70mm each.

#### **Mechanical Specifications**



Model	W (Width)	D (Depth)	H (Height)	Weight	Connectors	Torque lb/in
MD240	3.43" (87)	4.88" (124)	5.12" (130)	1300g (2.87lbs)	AWG 21-12 (0.3 - 3.7mm <sup>2</sup> )	4.4